

27 November 2019

The Manager

Market Announcements Office Australian Securities Exchange 4th Floor, 20 Bridge Street SYDNEY NSW 2000

Office of the Company Secretary

Level 41 242 Exhibition Street MELBOURNE VIC 3000 AUSTRALIA

General Enquiries 03 8647 4838 Facsimile 03 9650 0989 companysecretary@team.telstra.com

ELECTRONIC LODGEMENT

Dear Sir or Madam

Telstra Investor Day 2019

In accordance with the Listing Rules, I attach the presentations and CEO's and CFO's speeches to be delivered at Telstra's Investor Day today, for release to the market.

The presentations include:

- updates on the key market dynamics in the Enterprise and Consumer & Small Business segments, and the transformation of those businesses under T22;
- a deep dive into 5G;
- an update on the progress being made in setting up Telstra InfraCo, including fine tuning the scope of assets and internal arrangements between Telstra InfraCo and Telstra Retail; and
- an update from the CFO, including reconfirming our guidance for FY20.

The briefing will be webcast from 9am (AEDT), which is available at

https://www.telstra.com.au/aboutus/investors/financial-information/investor-presentations.

A transcript of the event will be lodged with the ASX when available.

Yours faithfully

Sue Laver

Company Secretary

Media contact: Jon Court M: +61 (0) 408 423 516 E: media@team.telstra.com

Investor contact: Ross Moffat

M: +61 (0) 475 828 700

E: investor.relations@team.telstra.com

Suchar

CEO & CFO SPEECH NOTES TELSTRA INVESTOR DAY 2019 27 NOVEMBER 2019

ANDREW PENN - CEO

SLIDE 1 – Investor Day

Good morning everybody and welcome.

Thank you for investing the time to be with us today.

Today's event is also being live-streamed and I know many other people are tuning in online so can I also offer a very warm welcome to all of you.

SLIDE 2 - Objectives for the day

Let me start by setting the scene for today's discussion.

There are four key things we would like to achieve today.

Firstly, we want to give you the opportunity to hear directly from the broader management team.

Secondly, we want to update you on some of the key dynamics we are seeing in the market by customer segment.

Thirdly, we will update you on progress with our T22 strategy.

And finally, we will take the opportunity to provide a deep dive on two key aspects of our T22 strategy – 5G and Telstra InfraCo.

SLIDE 3 - Agenda

Against this we have split today's agenda into two sessions.

Firstly, you will hear from Michael Ebeid, Group Executive Enterprise - and Michael Ackland, Group Executive Consumer and Small Business.

They will take you through the key market dynamics they are seeing in each of the market segments for which they are responsible. They will also address how the changes we are making under T22, are transforming the business for their customers.

Then Channa Seneviratne, who is responsible for Network Engineering and therefore the roll out of 5G, will lead a deep dive into 5G. In particular, Channa will look at the technology that is powering 5G, the benefits it will bring, where we are at with spectrum as well as developments in the broader eco-system.

This is such an important technology and there is a lot of misunderstandings on exactly what 5G is and what it can and cannot do as well as the road map for its evolution.

For this reason, we are keen to make sure there is a good understanding of the core technology that is supporting the significant opportunity 5G presents.

We will then pause for Q&A on the first three presentations followed by a short break.

After the break, you will hear from Brendon Riley the CEO of InfraCo.

Brendon will take you through the progress we are making in setting up Telstra InfraCo including fine tuning the scope of assets and the internal arrangements between Telstra InfraCo and the rest of Telstra.

This is an important part of our T22 program, maximising the value of our infrastructure assets, increasing optionality, particularly in a post NBN world while ensuring we maximise and maintain our network differentiation.

Finally, Vicki Brady will close with a CFO update followed by a final Q&A session and we will aim to conclude by midday.

SLIDE 4 - Global context

As you would appreciate, through being on the board of the GSMA, the global telecommunications industry body, our relationships with key telcos around the world such as Verizon, BT, Deutsche Telecom, Telefonica and many others, meeting with international investors and stakeholders more broadly, we obviously have the benefit of seeing Telstra in the context of what is happening globally.

Before handing over to Mike Ebeid for the first session, let me make some observations in that regard because while there are market differences, there are also many aspects of the industry that follow similar global patterns.

- Firstly, Telstra is recognised as an absolute leader in telecommunications technology. This has been reflected most recently by our clear leadership in 5G and mobile more generally. We were one of the first to launch 5G globally, we already have 10s of thousands of customers using 5G and today we will be announcing how we have further extended our network. 5G is going to be crucial for our collective future prosperity not just Telstra but for Australia, and at Telstra we will continue to lead in it as we have with previous generations of telecommunications technology.
- Secondly, our T22 strategy is being closely followed by many of our peers internationally who relate to the challenges we face and are therefore extremely keen to learn from our experience given the scale of ambition with which we are approaching them.
- The third point to make is that globally the telco sector has struggled to deliver attractive returns on invested capital over the last decade. A combination of increasing capex driven by demand for more coverage, speed, capacity and resilience has driven up capex as a percentage of sales across the industry. At the same time revenues and ARPUs across the cycle have been broadly flat which has led to falling ROICs globally.
- Notwithstanding this Telcos have followed a cyclical pattern through the generations of mobile technologies. Through the cycle of Gs, industry handheld ARPU and revenues have generally grown through the first half of the roll out, such as they did in Australia between 2011 and 2015 for 4G. However, they have tended to decline thereafter as we have seen in the last three years with industry handheld ARPUs down around 3/4% per annum.
- The good news from this is that we are about to move into the first part of that cycle again with the roll out of 5G. While we will continue to see industry ARPUs decline for the next 12 months or so, transacting MMC is increasing for Telstra indicating a return to ARPU growth ahead.
- The crucial question though for telcos generally and Telstra in particular, is how do we make sure we capitalise on the opportunity of the current inflection between 4G and 5G and more importantly convert it into sustainable growth over the long term. This is exactly what our T22 strategy is aimed to do.

SLIDE 5 - T22

I am not going to comment further on the detailed progress on T22 because the team will do that through their presentations this morning. However, I will take a moment to remind us of the philosophy behind it.

When we launched T22 in June of last year, it was less a change of perspective of where the industry is going but more a recognition of the scale and urgency of the changes we needed to make at Telstra.

A combination of being in the back end of the 4G cycle of industry competitive dynamics that I have spoken about, the growing negative impact of the NBN balanced with the significant opportunities ahead as we lead the next generation of technology innovation with 5G, meant we had an opportunity to radically lift the scale of our ambition. And this is what T22 was designed to do.

T22 is essentially about 4 things which are reflected in the pillars of our strategy

Firstly, radical simplification. Telstra, like many incumbent businesses with years of history had built up multiples of complex legacy products, legacy systems, legacy processes and legacy thinking. Ultimately, we realised we were not going to achieve the level of improvement in customer experience, reduction in activity in the business and therefore productivity if we did not completely reengineer our product architecture and related processes. Moreover, trying to digitise a business that is that complex is a virtually impossible task and is why many IT transformations fail.

And this is the second theme of T22 - investing in the technology platforms of the future. A journey which we started in 2016 and why we are so well progressed with 5G and the evolution of our network to the world of software defined.

We were well progressed with building the underlying new platforms for our new digital IT stack when we launched T22 last year. However, if we had tried to migrate our old world onto it, we would simply have failed for the reasons I have just mentioned regarding complexity.

We have now built new CRM, provisioning, billing and ecommerce systems and are beginning the journey of migrating our customers not only to the new product architecture but also onto the new technology from which we will leverage significant benefits.

The third dimension of T22 is building the skills and capabilities we need to be successful in the future. In the past I have talked about Telstra needing to become more of a technology company that empowers people to connect. I think my comments have been misunderstood. This has never been about Telstra losing sight of what is core to our business, it has always been about understanding what a telco of the future needs to be.

We have a deep history and capabilities in electrical and network engineering, in radio and in building telecommunications networks. However, in the world of 5G, software defined networks and network function virtualisation, we need new skills in new areas. We need more skills in software engineering, in data analytics, in artificial intelligence, in cyber and we need them at scale. This is why we are recruiting an additional 1,500 people in these areas.

These skills are also critical for the development of the applications and services that our customers are increasingly leveraging from our network. If we are to take advantage of the potential benefits 5G will bring, we have to not only build these skills but create a working environment that is not going to reject them such as a Telstra of the past would. That is also why we are also adopting agile and other work practices of the future at scale.

The final dimension to T22 is the creation of Telstra InfraCo. There has been much written about Telstra InfraCo so I want to remind you of the three clear reasons behind this initiative.

• Firstly, it is clear that infrastructure assets have become a very important asset class for investment and tend to be viewed differently from a valuation perspective from a retail business. Given this, the creation of Telstra InfraCo provides a very transparent picture of our extensive infrastructure assets for investors.

- The second reason is to enable us to commercialise these assets more effectively to drive more value. Previously they were incorporated as part of the day to day operations of the delivery of our network experience. We now have a CEO and a management team whose sole responsibility is to maximise the value of these assets and to be accountable for the standalone P&L of each asset class while maintaining Telstra's network differentiation.
- The final reason is to create optionality particularly, for a world where the NBN has been fully rolled out. It is impossible to predict what the telco world will look like at that point and when the Government might decide to privatise the NBN. It is also unclear whether Telstra would have any interest in being part of any structure involving NBN. It will depend on the circumstances at the time.

However, it does make sense for us to be in a position to have a seat at that table. That would not be possible if we were still structurally integrated. It would also be critically important in any arrangement to absolutely make sure our strategic differentiation, particularly in relation to network is maintained.

That is why it makes sense to set up Telstra InfraCo now including the detailed arrangements between Telstra InfraCo and the rest of Telstra. And there is much we are learning in this process.

I hope this review of some of the industry dynamics we are seeing the reminder of the rational for our T22 strategy, are helpful context for today's presentations. As I said earlier, a look at the sector through a global lens tells us we are absolutely on the right path and I am encouraged by the progress of our execution almost 18 months in.

Furthermore, as we sit here today on the dawn of the 2020s and at the dawn of 5G, I think there is much to be excited about for the future opportunities this technology will bring.

Let me know hand over to the Mike Ebeid to take you through in more than detail what we are achieving in our Enterprise business.

Thank you

VICKI BRADY - CFO

SLIDE 1 - CFO Update

SLIDE 2 – Agenda

Good morning,

Thanks to Andy, Mike, Michael, Channa and Brendon for their presentations.

At our Full Year Results in August, I described my key areas of focus to deliver value and I'd like to wrap this morning up by returning to these.

SLIDE 3 - T22 translating into value | Pillar 1 example

Let me start with T22, and how that is translating into financial benefits.

As you've seen throughout today's presentations, significant progress has been made across the four pillars, and two enablers of the T22 strategy since its launch last year.

T22 is doing multiple jobs. It is about delivering cost reductions and simplifying our business. It is also, importantly, about delivering revenue and profit margin benefits.

While remaining focused on delivering operational outcomes from T22, we also closely monitor the leading indicators that show the ways these outcomes translate into financial benefits for Telstra.

For example, under Pillar One of T22 – radically simplify our product offerings, eliminate customer pain points and create all digital experiences – an operational outcome that has received a lot of attention is our massive reduction in the number of consumer plans along with no lock-in service contracts, and device contracts you can simply pay out if you decide to leave.

The commercial impact includes improved customer experiences, better differentiation from our competitors and net price increases.

We have developed a new financial leading indicator called Transacting Minimum Monthly Commitment (or TMMC) which represents the average MMC, excluding hardware, of new and existing branded customers that have taken up our new plans in the period.

TMMC is a leading indicator of revenue and influences gross margin in our mobile business.

Another leading indicator we monitor carefully is call centre volumes. We know this is a leading indicator of both direct and indirect labour costs and therefore underlying fixed cost reductions.

SLIDE 4 - Addressing the entire cost base | Total costs to be flat or decline each year

My second area of focus is reducing costs and improving productivity.

We continue to target cost savings and productivity across our entire cost-base, not just our fixed costs. This approach will help ensure total costs are flat or declining each year, with productivity offsetting increased nbn costs.

In FY20, we expect total operating expenses - excluding restructuring costs and impairments - to decline, with reductions in underlying fixed costs to offset increased nbn network payments and other variable costs.

As we've stated previously, we expect One-off nbn DA and nbn costs to connect to reduce to zero over time as migration to nbn completes.

In addition, we expect additional restructuring costs of around \$300 million associated with T22 in FY20.

Due to AASB16 accounting changes, underlying fixed costs will now exclude operational lease costs associated with rent.

Even though this change reduces the size of the bucket from which we can derive savings, we have maintained the size of our cost-reduction target. Let me talk to our underlying fixed costs in more detail on the next slide.

SLIDE 5 - Fixed cost productivity | \$2.5 target by FY22

In term of our underlying fixed costs, let me remind you of our productivity target.

The target is to reduce underlying fixed costs by a cumulative \$2.5 billion by FY22, relative to FY16.

The target is for net reduction and it includes absorbing inflation and re-investment. For example, we will meet our \$2.5 billion target despite rising energy costs, costs from some acquisitions, and foreign exchange headwinds in our international business.

It also includes some reduction in legacy access network costs due to migration of the nbn.

We have made very significant progress reducing our underlying fixed costs. In the three years to FY19 we have achieved a \$1.17 billion reduction, and our trajectory remains on track.

While we have been really pleased by this progress, we are acutely aware that the task in this financial year is even greater than previous years, with FY20 being the single biggest year of underlying fixed cost reductions at \$630 million.

To achieve our target, we are acting with urgency and making difficult decisions that enable us to keep up momentum.

As you can see on the slide, we target cost reduction across three broad areas:

- Direct Labour, which is around 45% of underlying fixed costs
- Indirect labour, around 25% of underlying fixed costs, and
- Non-labour, which is around 30%

In FY20 our direct labour costs will continue to fall, as we see the financial impact of the workforce changes we have previously announced flow through.

Throughout FY20 and FY21, we expect to see a higher proportion of reductions coming from a decrease in indirect labour as a result of simplifying our business.

Areas of focus for future non-labour cost reduction are energy, IT and software costs, business operations and logistics.

We remain mindful that in order to achieve our cost reduction targets, all aspects of our T22 strategy need to be working together to simplify our business.

SLIDE 6 - Capex intensity | Prioritising to ensure returns

The next area of focus I mentioned was, free cashflow including working capital and capex.

Looking at our capex, as stated in our Capital Management Framework our target is a ratio of approximately 14 per cent capex to sales.

Our current outlook and business mix aligns with this, representing a significant reduction in both the absolute and intensity level of recent years.

In FY17 to FY19, while we were making additional strategic investments, the ratio was approximately 18 per cent. In the four years prior to that, the ratio was approximately 15 per cent.

Post the rollout of the nbn, we expect this capex to sales figure would trend closer to 12 than 14 per cent.

The lower capital intensity reflects both:

- An ongoing shift in product mix to lower-margin and less capital intensive products such as nbn resale, and NAS, and;
- The transition of ownership of the last mile of our fixed network to NBN, and the capex requirements associated with that.

The deployment of 5G will involve significant capex as we extend our network advantage, however we plan to manage our current 5G rollout plans within these envelopes.

SLIDE 7 – Value and growth in key products | Focus on differentiation

At our FY19 financial results presentation, I also said a focus would be building value in key products and growth opportunities.

Today we have already provided detail on some products in the preceding presentations, so I'll just make a few brief comments on these:

Mobile is continuing to return to a more rational market as we go through the evolution of 5G. We are encouraged by what we see.

We have seen a sustained rise in our leading ARPU indicator, TMMC, of \$2-3 in branded postpaid handheld since the launch of our new plans in late June.

However, as outlined at our FY19 results, postpaid handheld ARPU is expected to decline in 1H20 by a greater rate than 2H19, with the decline moderating in 2H20.

In a slowing market, our share of net adds has been strong supported by our multi-brand strategy. We are also seeing market pre to post-paid migration stabilise.

There are a number of trends happening in our mobile business. Taking into account all these factors, we expect mobile gross margin to return to growth within the next twelve months.

For **Fixed**, major improvement in economics will require significant adjustment to NBN pricing. However, we are doing everything we can to improve the things that are within our control. These efforts have seen our nbn cost to serve reduce around 20 per cent in Q1 FY20, versus the prior corresponding period.

In Q1 we have seen branded bundles excluding belong TMMC lift by around \$1, however, we are seeing slowing momentum in fixed broadband net adds.

Our expectation is that ARPU will continue to decline in FY20 due to ongoing migration to in-market price points, and an increasing mix of Belong in our customer base.

In **Data&IP**, although the financial outlook remains challenging, as you have seen from Mike Ebeid we have a clearly-defined strategy around:

Leveraging our Telstra fibre architecture and footprint advantage, while also partnering with nbn, and

Continuing to support differentiation across all our products, including product investment across Telstra fibre and nbn

In **NAS**, we are on track to achieve mid-teens profit margins through a focus on cost reductions and profitable NAS products.

We are also working on growth opportunities.

We are making decisions to capture value from our infrastructure. Our International business continues to grow on a pcp basis, as does Telstra Health. And we remain excited by early signs and potential of 5G, especially our ability to extend network leadership, differentiate our products, and increase revenue while lowering cost per bit.

SLIDE 8 – FY20 guidance reconfirmed

Finally, turning to our expectations of FY20.

Today we are reconfirming FY20 guidance. A detailed view of our FY20 guidance range, along with the assumptions and conditions upon which we have provided them, is shown on the slide.

I'm going to touch briefly on several aspects. We will of course provide more detail when we present our financial results for the first half of FY20 in February.

On income, our first half results will be the first time you can see the impact from accounting for our loyalty program, Telstra Plus. This will defer approximately \$150 million of income, as we've accounted for in our Guidance.

On free cashflow, when we presented our FY19 financial results in August, I indicated that we were likely to see a \$1 billion increase in working capital. This is tracking as expected and is due to three factors:

- The exit of mobile lease, which will see \$700-\$800 million of off-balance sheet leasing come back on balance sheet.
- The remaining outflows from restructuring costs announced in May 2019, and;
- An increase in nbn receivables.

This anticipated shift was factored into our plans and our guidance for FY20.


Consistent with our guidance, after excluding the expected in-year headwind of the nbn we expect underlying EBITDA to grow up to \$500 million.

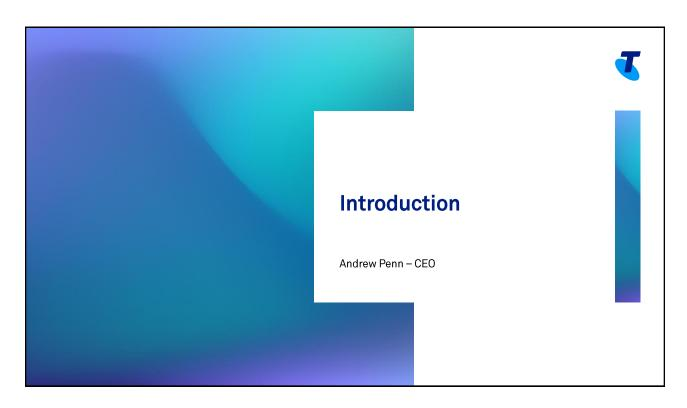
More than 100 per cent of this is expected from our target to reduce costs by \$630 million, with product margins in aggregate, excluding nbn headwind and productivity, to decline.

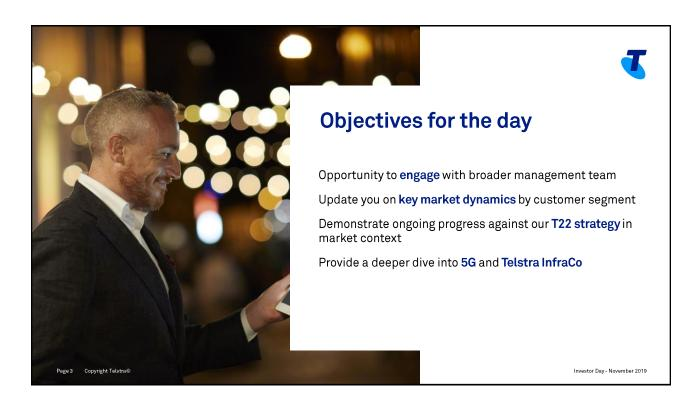
We also expect second half performance vs pcp to be stronger than first half, with Underlying EBITDA growth excluding nbn headwind and product trajectory, especially mobile, expected to improve in the second half of the year vs pcp.

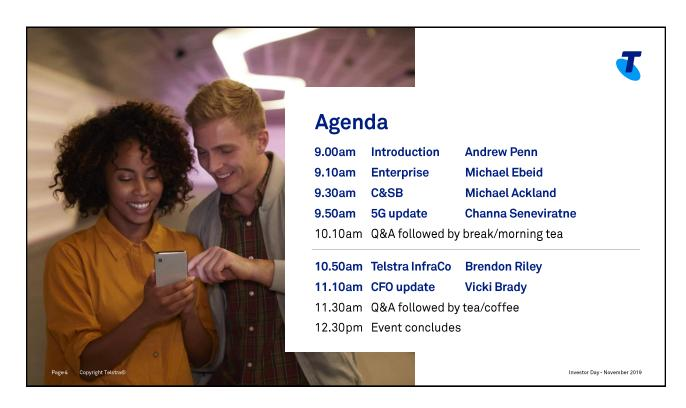
Thank you, we'll now move to our second Q&A session.

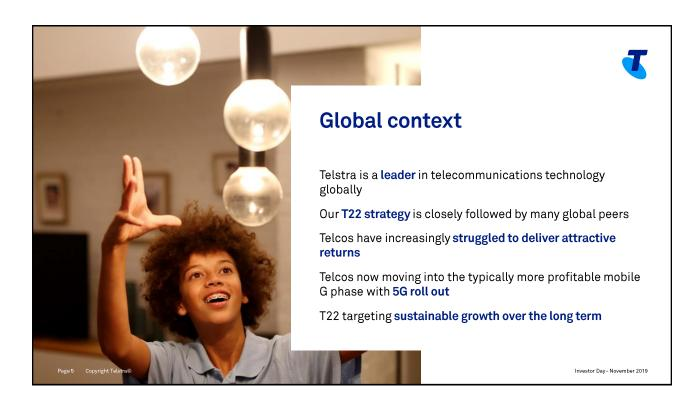
[END]





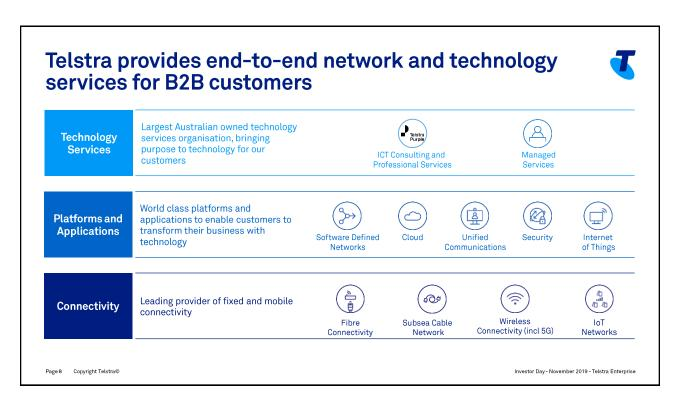












We are delivering our T22 commitments





Simplification and customer experience



- Transformed our operating model
- Improved segment focus on Enterprise, Government and Business
- Rationalised 20% of our Enterprise product portfolio by end of FY19
- Transitioning teams to new ways of working



Profitable growth



- Leveraging market leading Data & IP, 5G and IoT assets
- Launched the largest Australia owned technology services business (Telstra Purple)
- New industry vertical solutions for mid-market
- Executed our international growth strategy



Global

Australia

Copyright Telstra@

B2B digitisation



- Scaled up digital capabilities (e.g. Salesforce, Telstra Connect)
- Deployed MVP product builds (Mobile and Next-gen UC) on the new B2B platform. Product in market planned for H2FY20
- Leveraged Robotics and Process Automation for >170 processes

Investor Day - November 2019 - Telstra Enterprise

Technology and Market dynamics are impacting the economics of the connectivity market and providers

Impact on connectivity market

(CAGR)1

-5%

9%

FY21



Major disruptions

Enterprise ICT increasingly moving to

- the cloud **SDWAN** enabled
- migration to hybrid networks
- Forced copper disconnection regime
- nbn focus on

Internet (Low ARPU) FY19

IPVPN

(High ARPU)

Impacts on providers

market



- enterprise market

Overall increased SIOs in

- Margin compression as internet services replace **IPVPN**
- Accelerated ARPU erosion
- Loss of profitable copper connections
- Increased rate of customer re-contracting

Investor Day - November 2019 - Telstra Enterprise

1. FY19-21 CAGR; Source: Gartner Page 10 Copyright Telstra®

We continue to differentiate over our direct fibre network





Connectivity profile

Leading fixed fibre network for enterprise

- Massive fibre footprint
 - ~250,000 km sheath fibre
 - >60,000 lit buildings
 - Direct fibre architecture (suitable for high bandwidths)
- · Market leading resiliency



Investments

Evolving technology and product offerings

- SDWAN
- · Hybrid network features
- · nbn readiness
- Digital managed services
- Next-generation products
 - Edge computing
 - Developing integrated "walk-outworking" on a 4G/5G enabled SDWAN
 - Network architecture innovation driving faster provisioning



- Growth of our services business driven by our superior connectivity business
 - 77% of connectivity customers also bought our NAS services in FY19, up from 74% in FY18
 - 36% of connectivity customers have managed services attached in FY19, up from 34% in FY18

Page 11 Copyright Telstra®

Investor Day - November 2019 - Telstra Enterprise

We are best positioned to win in the enterprise connectivity market





Leading with Telstra

- Leveraging our market leading fibre footprint and increasing flexibility for our customers hybrid networks
- Focused value propositions for high bandwidth, enterprise grade networks and internet-based services over our direct fibre network
- Enhancing SDWAN offerings and differentiated managed network services at scale



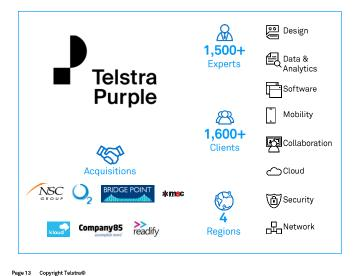
- Migrating copper customers to fibre over nbn
- Partnering with nbn for customers requiring low bandwidths, cost-effective and consumer/business grade network
- · Enhanced product range on nbn access

Page 12 Copyright Telstra®

Investor Day - November 2019 - Telstra Enterprise

Telstra Purple - plans, designs, manages and delivers transformative technology solutions







We are pursuing opportunities in mid-market, security and international





Mid-market

- Driving radical product simplification and digital customer experiences
- Providing customer with flexibility in the way they do business with Telstra
- Growth in Security and IoT
- Leveraging our networks to deliver a more reliable customer experience
- Further scaling our indirect channel to extend our capabilities and coverage



Security

- Leveraging our internal cyber security capabilities for our customer
- Continue to focus on targeted products innovations
- Extending into mid-market through partner channel
- Bundling security offerings with network propositions
- Leveraging Telstra Purple to deliver unparalleled expertise and scale



Investor Day - November 2019 - Telstra Enterprise

International

- Leveraging our vast subsea cable networks connecting International businesses to Asia and Asia to the World
- Focusing on a core product portfolio
- Offering industry solutions for key industries including financial services (Telstra Octagon), and technology & media

Page 14 Copyright Telstra®

Investor Day - November 2019 - Telstra Enterprise

In summary

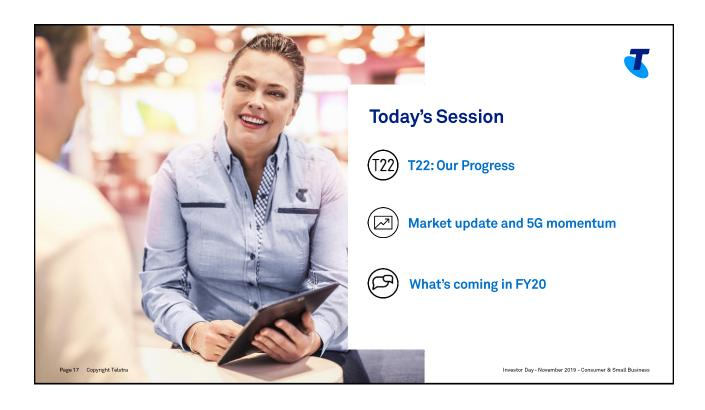


- Delivering on T22 commitments
- Enterprise connectivity market disruption continuing to impact D&IP
- Strong differentiation in connectivity market both fixed and mobile
- Consolidated our market leading technology services capabilities
- Well positioned in growth opportunities

Page 15 Copyright Telstra@

Investor Day - November 2019 - Telstra Enterprise





T22: Our Progress We've delivered on our FY19 T22 ambitions T22 Pillar 1 ambition FY19 outcomes delivered ☑ Radically simpler product propositions Increased Strategic NPS by 3 points and Episode NPS by 6 points Simplified plans from 1,800 to 20 in-market C&SB plans No more complex bills or charges for excess data on new plans Reduced call volumes by 22% (500k calls ahead of Q1 target) Only pay for the services customers value Increased digital services interactions to 53.5% (currently at 56%) ✓ Freedom to move between plans More than doubled digital sales mix to 17% (remains on track) Launched account management for small businesses ✓ Incentives to have more services with Telstra Launched new Telstra Business Technology Centres ☑ Effortless digital service Telstra Plus 610K members by FY19 (now ~1.1m members) Page 18 Copyright Telstra Investor Day - November 2019 - Consumer & Small Business

Investor Day - November 2019 - Consumer & Small Business

In June we launched our radically simplified mobile plans

1. No lock in service contracts

2. No excess data charges

3. Flexible device repayment options

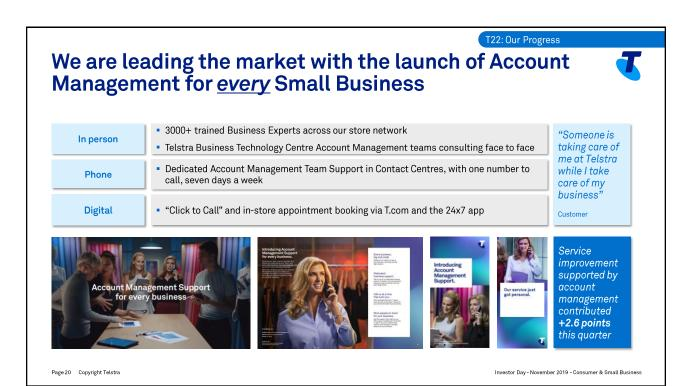
4. Personalise with extras

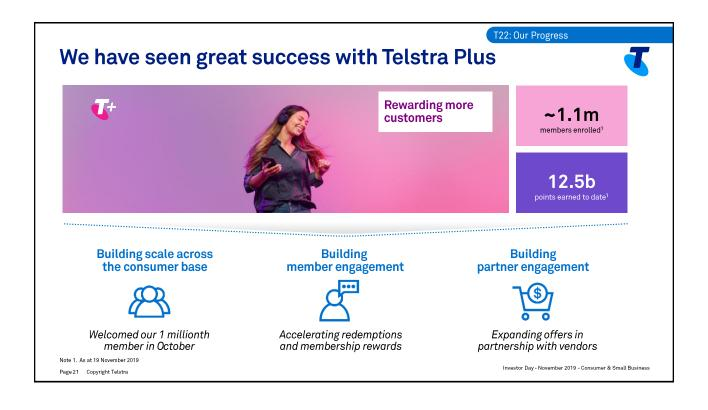
Earn points and enjoy benefits on Telstra Plus

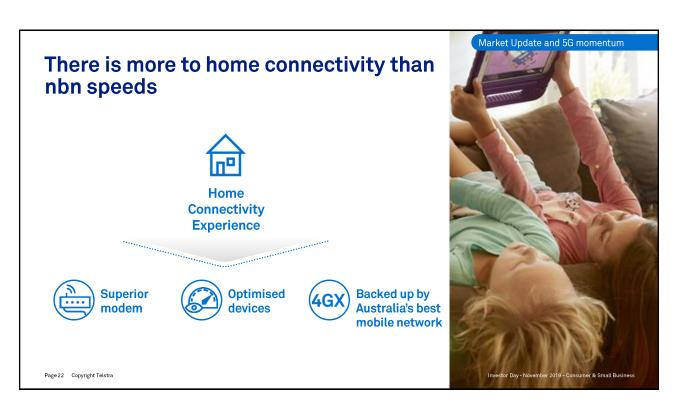
Network & 5G leadership

1.8m services now on new simplified plans; SNPS up 6pts since June in mobile

Page 19 Copyright Telstra







Mobile market net adds slower in Q1



Mobile service net adds are down overall but we continue to acquire customers



We are **delivering ARPU** in line with expectations and with guidance



TMMC¹ increase maintained and consistent with expectations in Q1

Note 1. Transacting minimum monthly commitment on branded postpaid handheld

Page 23 Copyright Telstra



Market Update and 5G momentum

Device availability will accelerate 5G momentum





Samsung S10 5G first handset to market in June 2019

Successfully launched Oppo Reno 5G, LG ThinQ 5G and Samsung Galaxy Note 10+5G



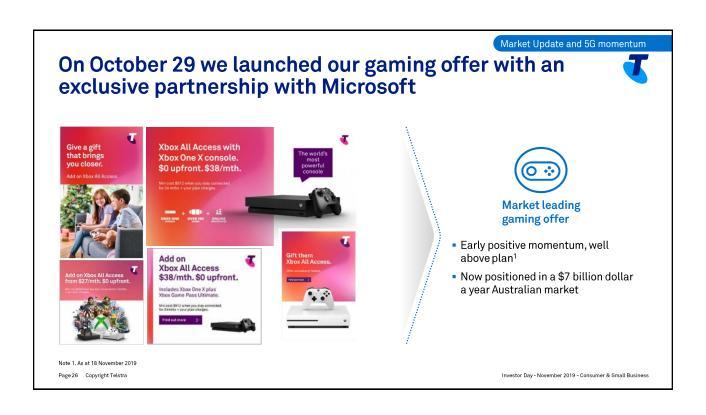
HTC 5G hub the **first** mobile broadband device to market in June 2019

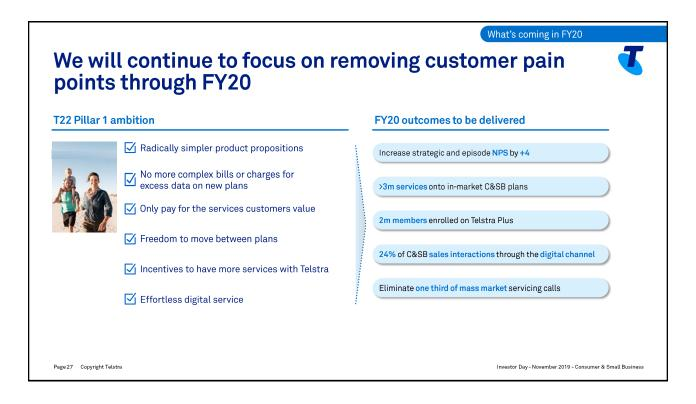
- A quarter of android devices sold since July are 5G capable
- Most major brands expected to launch 5G handsets in 2020
- There'll be a greater range of device types and prices in 2020

Page 24 Copyright Telstra

Investor Day - November 2019 - Consumer & Small Business

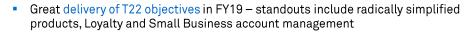
Market Update and 5G momentum 5G will change the market, just as past generations have **Differentiated** Voice network **Data network** data network 4G 3G **5G** No. of Network Volume of minutes experiences data Video definition (SD/HD/UHD) No. of SMS Speed tiering AR/VR Latency Page 25 Copyright Telstra Investor Day - November 2019 - Consumer & Small Business





We have delivered well in FY19 and are on track so far in FY20



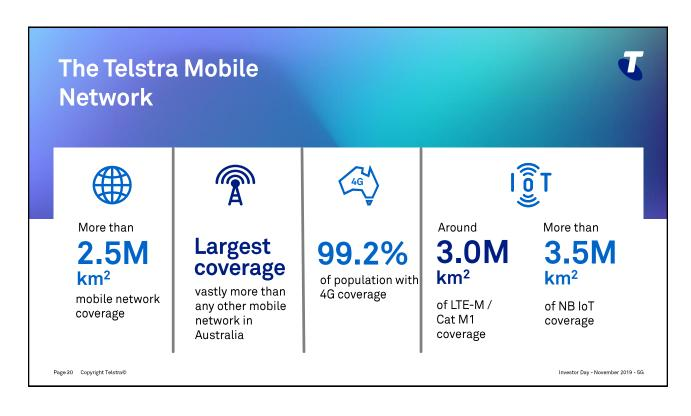


- nbn rollout dominant dynamic in Fixed market
- Mobile market stabilising volumes are soft but we expect momentum to build with 5G over time
- Opportunity to lead with new differentiated network experiences
- Strong performance in new gaming category
- Continued focus on removing customer pain points in FY20

Page 28 Copyright Telstra

Investor Day - November 2019 - Consumer & Small Business





We have been transforming our networks and operations

Underpinned by next generation network technology









Next-Gen optical transport layer



Simplified, reusable network components



Next Generation Operational Support System (Next-Gen OSS)



Data analytics and Artificial Intelligence



SDN/NFV. Slicing and virtual mobile core



Orchestration & Network as a Service (NaaS)



5G rollout and technology



Media optimised networks



Bringing network infrastructure closer to the customer

Page 31 Copyright Telstra®

Investor Day - November 2019 - 5G

Launch and expansion of Telstra's 5G technology





Commercial launch in May with 5G sites in 10 cities Currently we have six 5G devices for our customers



Future technology advances

- 2nd generation 5G chipsets Q1 2020
- · Progressive re-farming of 3G spectrum to 5G
- 5G Next Generation Core for advanced 5G services, e.g. Network Slicing
- mmWave spectrum Auction Q1 2021
- Edge Computing



In FY20 we will **increase** our coverage footprint five fold including into 25 additional cities

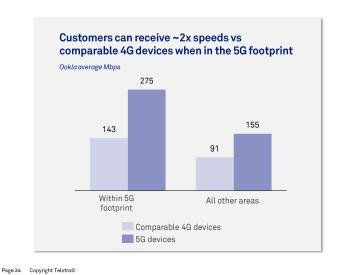
Page 32 Copyright Telstra®

Investor Day - November 2019 - 5G



Since launching in May, our customers can receive ~2x 4G speeds in 5G areas





We are seeing faster average speeds on Telstra 5G compared to competitor 5G networks

Investor Day - November 2019 - 5G

Spectrum bands and their characteristics



Band	Frequencies	Total spectrum	Coverage per site	Purpose	Benefit	Typical Use Case
Low Band	Below 1 GHz	20 to 45 MHz	Large	Wide area and deep coverage	Greater reach for indoor and regional coverage	Mobility (Consumer & Enterprise)
Mid Band	1-6 GHz	60 to 200 MHz	Medium / Small	Coverage and capacity	Best balance of coverage and capacity	Mobility (Consumer & Enterprise)
mmWave	26 GHz	TBC More than 2 GHz to be auctioned	Very small	High capacity and high speed	High speed (6 to 8 x 4G) to dense concentration of customers	Enterprise & Industry applications Fixed Wireless (U.S)
Page 35 Copyright Telstra⊚ Investor Day - November 2019 - 5G						





Potential Telstra 5G use cases and dependencies 4G core - non Use case (not 5G core -Spectrum band Characteristics exhaustive) stand alone stand alone computing Mobility – 5G Launch Mid 2x 4G speeds Ν Office of the Future High speed, high capacity, low latency (for advanced 5G Mobile Workspace Low, Mid, mmWave (SA mode) Branch / Office Access services) High speed, high capacity, low latency **5G Industry Solutions** Low, Mid, mmWave (for advanced 5G (SA mode) services) High speed, high capacity, low latency (SA mode) **Private Industrial Comms** Low, Mid, mmWave (for advanced 5G Mining services) Immersive Experiences Mid, mmWave Υ High capacity, high speed, low latency VR (360) **Fixed Wireless Access** mmWave High capacity, high speed 5G IoT (Industrial IoT) Smart Factory, video High capacity, medium speeds, ultra Low, Mid, mmWave surveillance, remote reliable, low latency robotics, intelligent power **Autonomous Vehicles** Low, Mid Medium speed, ultra reliable, low latency Page 38 Copyright Telstra®

In summary




Commercial launch of 5G in May with sites in 10 cities


On track with expanding our 5G footprint during FY20 – capital city expansions in progress and 15 additional cities now have some 5G coverage

A **defined** roadmap of 5G use cases for new value creation based on technology advancements in edge computing, the future 5G core network and mmWave spectrum

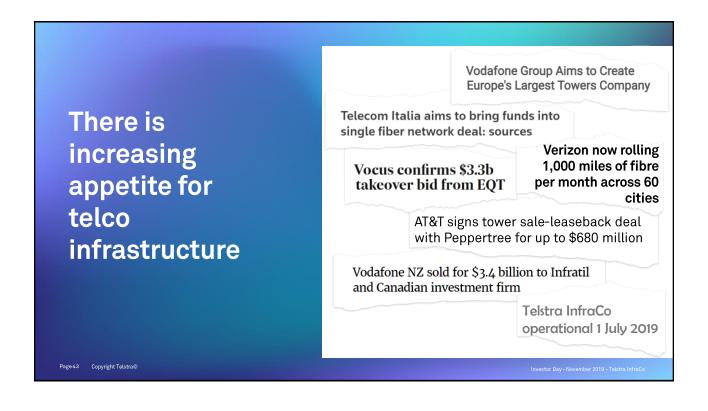
Page 39 Copyright Telstra®

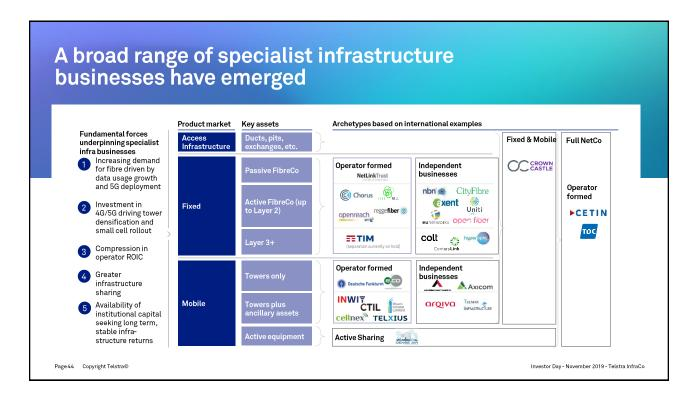
Investor Day - November 2019 - 5G

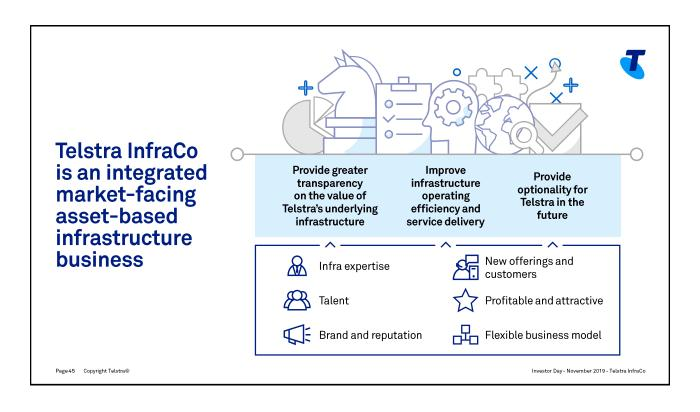


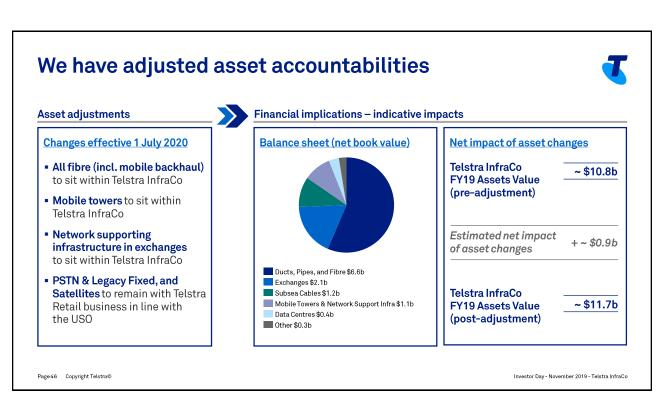


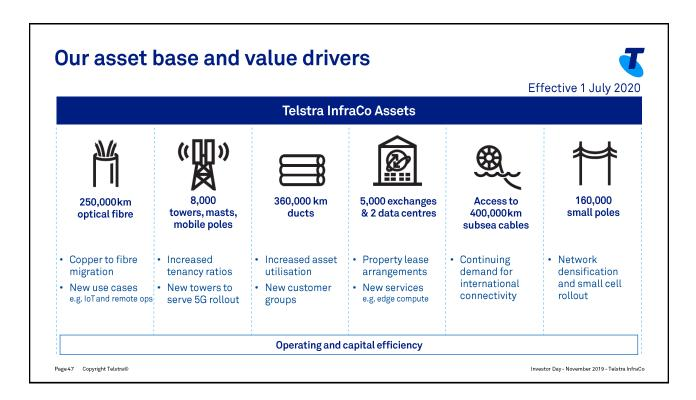


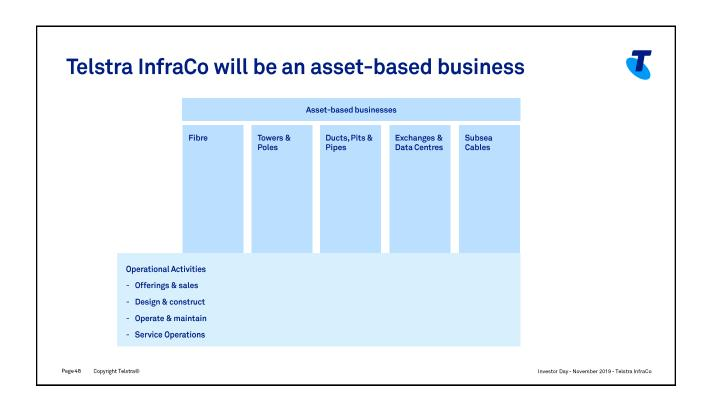












We are taking a staged approach to build optionality and manage execution risk





Telstra InfraCo priorities



Key programs

Stage 1 Standalone infra business unit

- · Drive asset efficiencies
- Maintain existing customer and offering portfolio
- Establish intercompany agreements by asset class
- · Asset accountabilities
- Detailed operating agreements
- Organisational structure, core competencies and op model
- · Financial reporting
- · IT and process architecture

Stage 2 Asset and business value creation

- Build out asset based businesses
- · Evolve market offerings and brand
- · Partnerships to drive growth
- · Asset business and legal structures
- Market offerings, customer segments and branding
- · Funding optionality
- · Operational excellence
- · Standalone processes and systems

Structural optionality

- Long term shareholder value maximisation
- · Readiness and flexibility
- · Market options
- · Co-operation options

Post nbn completion

Investor Day - November 2019 - Telstra InfraCo

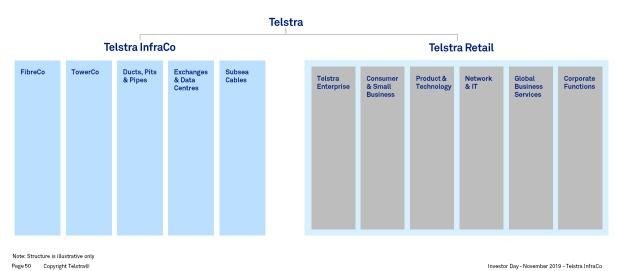
FY19/20

20 FY21/22

Page 49 Copyright Telstra®

Our intention is to create structural options and flexibility around the key asset classes









Agenda



Key areas of focus to deliver value

Executing our T22 strategy and translating to value

Cost reduction and productivity

Free cashflow including working capital, capex discipline and returns

Building value across key products including Mobile, Fixed, Data & IP and NAS Growth opportunities including through 5G, IoT, Global Connectivity, Infrastructure and Health

FY20 guidance

Page 53 Copyright Telstra®

Investor Day - November 2019 - CFO

T22 translating into value | Pillar 1 example



T22 Pillar	Operational outcome	Commercial impact	Leading indicator	Financial benefit
 Pillar 1 - radically simplify our product offerings, eliminate 	y our product gs, eliminate er pain points ate all digital data Unbundling of device from core connectivity plan	 Net price increase Increased differentiation Price premium support Reduction in out of bundle revenue 	Transacting minimum monthly commitment (TMMC)	Mobile revenue / gross margin
customer pain points and create all digital experiences		Improved customer experience Fewer in-bound calls regarding data overage Lower cost to acquire and cost to serve	Call centre volumes	 Underlying fixed cost reduction

Addressing the entire cost base | Total costs to be flat or decline each year



Operating expenses	FY19 ¹	Outlook
Sales costs - nbn payments	\$1.4b	Grow to ~\$2.5b by end of FY22
Sales costs - other	\$7.5b	Focused on gross margin efficiency (for example hardware margins)
Fixed costs - underlying	\$6.7b	Reduce to <~\$5.4b by end of FY22 from \$7.9b in FY16 ¹
Fixed costs - other	\$2.0b	Manage by efficiency
One-off nbn DA and nbn C2C	\$0.5b	Removed post nbn network rollout
Guidance basis	\$18.0b	Total costs expected to be flat or decline each year
Restructuring	\$0.8b	Expect ~\$300 million associated with T22 in FY20
Other guidance adjustments	\$0.6b	
Total	\$19.4b	

In FY20, we expect total operating expenses excluding restructuring costs and impairments to decline, with reductions in underlying fixed costs to offset increased nbnTM network payments and other variable costs

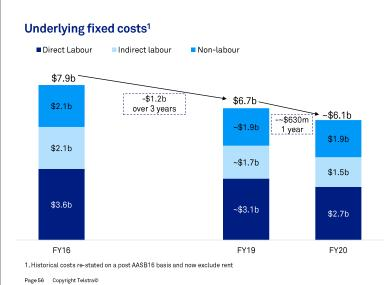
1. Historical costs re-stated on a post AASB16 basis

Page 55 Copyright Telstra®

Investor Day - November 2019 - CFO

Fixed cost productivity | \$2.5 target by FY22





Targeting **\$2.5** billion net productivity by FY22 from FY16 base of underlying fixed costs

- Net target includes absorbing inflation and reinvestment, and reduction in legacy access network costs
- Absorbing FX changes on international business

Direct labour is ~45% and **Indirect Labour ~25%** of FY19 underlying fixed costs

- FY20 reduction includes full year impact of FY19 changes
- Reduce labour to sales ratio ~1/3 consistent with our T22 commitment
- Simplification and automation will help drive direct and indirect labour reductions

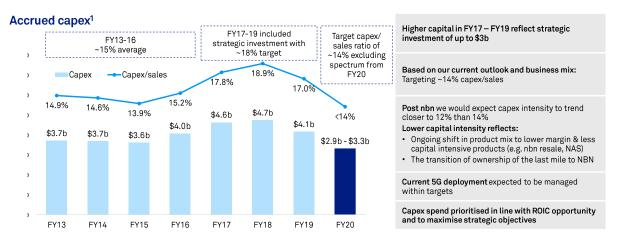
Non-labour is ~30% of FY19 underlying fixed costs

 Ongoing productivity initiatives targeting energy, IT & software, business operations and logistics

Investor Day - November 2019 - CFO

Capex intensity | Prioritising to ensure returns





1. Capex is measured on an accrued basis and excludes expenditure on spectrum and externally funded capex and capitalised leases under AASB16 Leases

Page 57 Copyright Telstra®

Investor Day - November 2019 - CFO

Value and growth in key products | Focus on differentiation





Mobile

- \$2-3 TMMC¹ increase maintained
- Postpaid handheld ARPU expected to decline in 1H20 by a greater rate than 2H19 with decline moderating in 2H20 (all vs PCP)
- Market handset SIO growth slowing. Our share of net adds has been strong supported by our multi-brand strategy
- Gross margin expected to return to growth in next 12 months



Eivor

- ~+\$1 TMMC² increase in 1Q20 but slowing momentum in net adds
- FY20 ARPU expected to continue to decline
- Cost to serve customer on nbn reduced 21% in 1Q20 vs pcp



Data & IP

- Leveraging fibre architecture and footprint advantage; Partnering with nbn
- Continuing to support differentiation
- Product investment across Telstra fibre and nbn



NAS

- On track with focus on costs and profitable NAS products
- 77% of Enterprise connectivity customers also bought NAS services in FY19

Transacting minimum monthly commitment on branded postpaid handheld
 Branded Bundles Transacting minimum monthly commitment excluding Belong

Page 58 Copyright Telstra®

Investor Day - November 2019 - CFO

FY20 guidance reconfirmed



	FY19	FY20 guidance ¹ Based on new accounting standards (Updated 2 Sep 2019)
Total income ²	\$27.8b	\$25.3b to \$27.3b
Underlying EBITDA ³ - Included in-year nbn headwind ⁴	\$8.2b	\$7.4b to \$7.9b ~-\$0.6 to ~-\$0.8b
Net one-off nbn DA receipts less nbn net C2C	\$1.6b	\$1.3b to \$1.7b
Restructuring costs	\$0.8b	~\$0.3b
Сарех	\$4.1b	\$2.9b to \$3.3b
Free cashflow after operating lease payments ^{5,6}	\$3.1b	\$3.3b to \$3.8b

^{1.} This guidance assumes wholesale product price stability and no impairments in and to investments or property, plant and equipment and intangible assets, and excludes any proceeds on the sale of businesses, mergers and acquisitions and purchase of spectrum. The guidance also assumes the nbn rollout and migration in FY20 is broadly in accordance with the nbn Corporate Plan 2020. Guidance is provided on the basis of AASB16 Leases and assumes impacts consistent with management estimates and current interpretation of the standard. Capex is measured on an accrued basis and excludes expenditure on spectrum and externally funded capex and capitalised leases under AASB16 Leases.

2. Excluding finance income.


3. Underlying EBITDA excludes net one-off nbn DA receipts less nbn net C2C, guidance adjustments and includes amortisation of mobile operating lease costs.

4. In-year nbn headwind defined as the net negative recurring EBITDA impact on our business based on management best estimates including key input of the nbn Corporate Plan 2020.

5. FY20 free cashflow defined as operating cash flows less investing cash flows less operating leases (reported in financing cash flow under AASB16 Leases).

6. FY20 free cashflow guidance includes ~\$1b working capital increase including from exit of mobile lease plans, remaining outflows from restructuring costs announced in May 2019, and an increase in nbn receivables

Page 59 Copyright Telstra® Investor Day - November 2019 - CFO



Disclaimer



These presentations include certain forward-looking statements that are based on information and assumptions known to date and are subject to various risks and uncertainties. Actual results, performance or achievements could be significantly different from those expressed in, or implied by, these forward-looking statements.

Such forward-looking statements are not guarantees of future performance and involve known and unknown risks, uncertainties and other factors, many of which are beyond the control of Telstra, which may cause actual results of Telstra include general economic conditions in Australia; exchange rates; competition in the markets in which Telstra will operate; the inherent regulatory risks in the businesses of Telstra; the substantial technological changes taking place in the telecommunications industry; and the continuing growth in the data, internet, mobile and other telecommunications markets where Telstra will operate. A number of these factors are described in "our material risks" section of our Operating and Financial Review (OFR) which is set out in Telstra's financial results for the year ended 30 June 2019 which was lodged with the ASX on 15 August 2019 and available on Telstra's Investor Centre website www.telstra.com/investor.

In addition to the risks and uncertainties outlined above, there are particular risks and uncertainties in connection with the implementation of Telstra2022 including the response of customers to changes in products, the risks of disruption from changes to the organisation structure; that detailed business plans have not been developed for the entirety of the strategy and the full scope and cost of Telstra2022 may vary as plans are developed and third parties engaged; Telstra's ability to execute and manage Telstra2022 in a sequenced, controlled and effective manner and in accordance with the relevant project and business plan (once developed) and Telstra's ability to execute productivity initiatives and realise operational synergies, cost savings and revenue benefits in accordance with the plan.

The assumptions underlying and the basis upon which we have provided our FY20 earnings guidance is set out on slide "FY20 guidance".

These presentations are not intended to (nor do they) constitute an offer or invitation by or on behalf of Telstra, its subsidiaries, or any other person to subscribe for, purchase or otherwise deal in any equity, debt instrument or other securities, nor are they intended to be used for the purpose of or in connection with offers or invitations to subscribe for, purchase or otherwise deal in any equity, debt instruments or other securities.

AASB 15 superseded the existing accounting standards and interpretations for revenue and subscriber acquisition costs in the telecommunications industry. We have adopted AASB 15 from 1 July 2018 and applied the standard retrospectively to prior reporting periods from 1 July 2017 ('transition date'). As a result, comparatives have been restated where applicable. For further detail refer to Note 1.5 'Adoption of the new accounting standards' in full-year financial report.

All forward-looking figures in this presentation are unaudited and based on A-IFRS. Certain figures may be subject to rounding differences.

All market share information in this presentation is based on management estimates based on internally available information unless otherwise indicated.

All amounts are in Australian Dollars unless otherwise stated.

 $nbn^{\text{TM}}, nbn\,co\,and\,other\,nbn^{\text{TM}}\,logos\,and\,brands\,are\,trademarks\,of\,nbn\,co\,limited\,and\,used\,under\,licence.$

The Spectrum device, and ™ Trade marks of Telstra Corporation Limited and ® Registered trade mark of Telstra Corporation Limited. Other trademarks are the property of their respective owners.

Page 61 Copyright Telstra⊗ Investor Day - November 2019